


Probing Solutions. Made in Germany.



Sonic 4000 RF

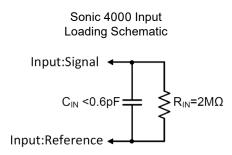
220 Hz to 4 GHz High Frequency Probe



About Sonic 4000 RF

The Sonic 4000 RF active probe offers best-in-class performance and is easy to use to make in-circuit measurements. With the Sonic 4000 RF's 220 Hz to > 4 GHz bandwidth, high input impedance, low noise and > ±8 V dynamic range makes it the ideal probe to use spectrum, network, RF analyzers or other $50\,\Omega$ measurement system. The input capacitance of < 0.6 pF parallel $2\,M\Omega$ between probe tip and probe reference (1 $M\Omega$ to the oscilloscope ground) provides the highest impedance in its class to allow the probing of sensitive circuits without adversely loading the circuit under test.

The high impedance probe tip reference connection is a key feature of the Sonic 4000 RF. Unlike traditional single-ended, with their probe tip reference connected to earth ground that can damage the customer's circuit if it is accidentally connected to any non-ground test point, the Sonic 4000 RF probe tip reference impedance to earth ground is 1 MΩ. This feature allows for safe in-circuit browsing of an energized circuit without the possibility for shorting the probe tip reference connection directly to earth ground to prevent damage of the probe.



The Sonic 4000 RF active probe uses a PMK custom high speed FET input amplifier with active cladding wave compensation to provide a superior high frequency response as well as a low noise and low distortion to accurately measure the customer signals. The output signal of the probe has no DC component, so it can be connected to DC sensitive measurement equipment.

Specifications

	Sonic 4000 RF	
Order Number	885-400-000	
Electrical Specifications		
Attenuation Ratio (±2%)	10:1	
Bandwidth (-3 dB)	220 Hz to 4 GHz	
Dynamic Range	±8 V (guaranteed)	
Input Voltage DC (max.) ¹	±20 V (guaranteed)	
Input Impedance ²	2MΩ 0.6pF	
Output Impedance	50Ω	
Rise Time	123 ps	
Noise (Input)	70 nV/sqrt (Hz), f > 10MHz	

Mechanical Specifications		
Weight (probe only)	110 g	
Cable Length	1.3 m	
Probe input sockets	0.64 mm square / 0.8 mm round	
Output connector	SMA (male)	

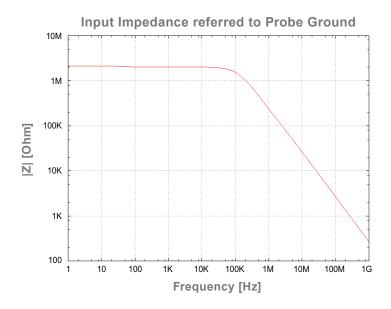
¹ ESD protected, IEC 61000-4-2 Contact Discharge Level 2, IEC 61000-4-2 Air Discharge Level 3. See frequency derating on page 17.

² Referred to probe ground

Environmental Specifications				
Altitude	operating	up to 2000 m		
	non-operating	up to 15000 m		
Temperature Range	operating	0°C to +50°C		
	non-operating	-40 °C to +71 °C		
Maximum Relative Humidity	operating	80% relative humidity for temperatures up to +31°C, decreasing linearly to 40% at +50°C		
	non-operating	95% relative humidity for temperatures up to +40°C		

Input Impedance referred to Probe Ground

Note that the input impedance of the probe decreases as the frequency of the applied signal increases. The high impedance probe tip reference connection allows safe in-circuit browsing of an energized circuit without the possibility for shorting the probe tip reference connection directly to earth ground to prevent damage of the probe.



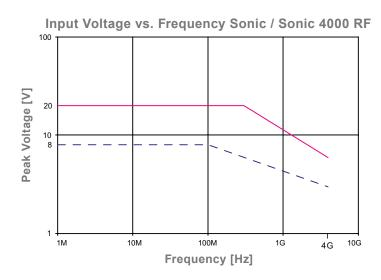
Maximum Input Voltage



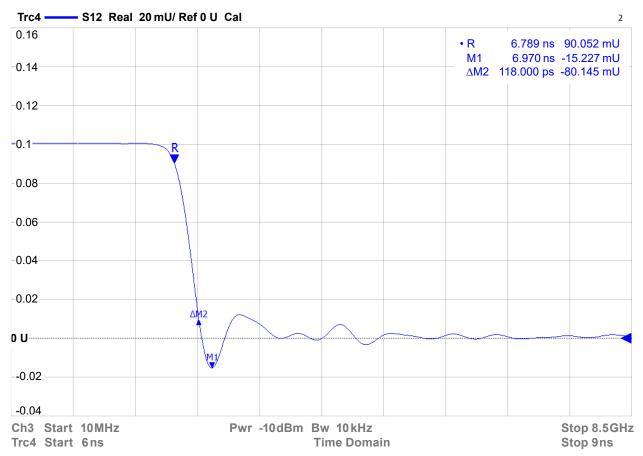
The maximum amplitude of the applied signal may not exceed the limits of the graph below, to avoid input linearity errors and damage to the probe.



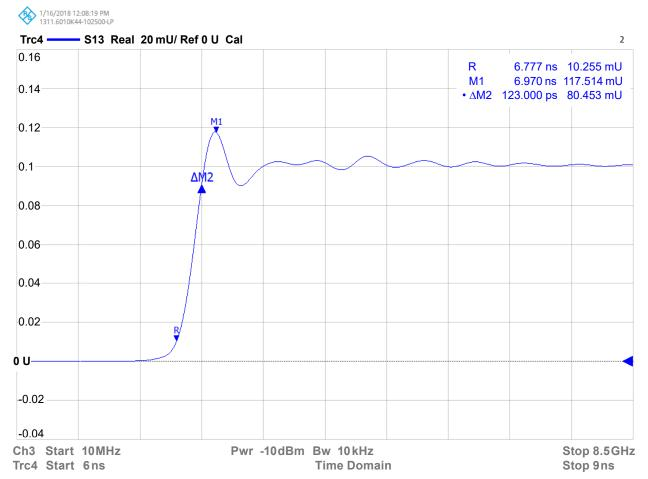
The Sonic 4000 RF active probe is protected against electrostatic discharge voltage (ESD). Applying input-voltages outside the specified limits can result in destruction of the probe's amplifier.



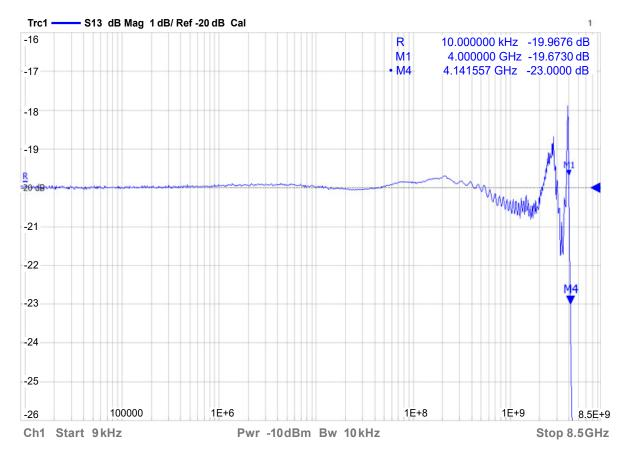
— — — Dynamic Measurement Range
—————Maximum Input Voltage







• Rise time: 123 ps • Overshoot: 17 %

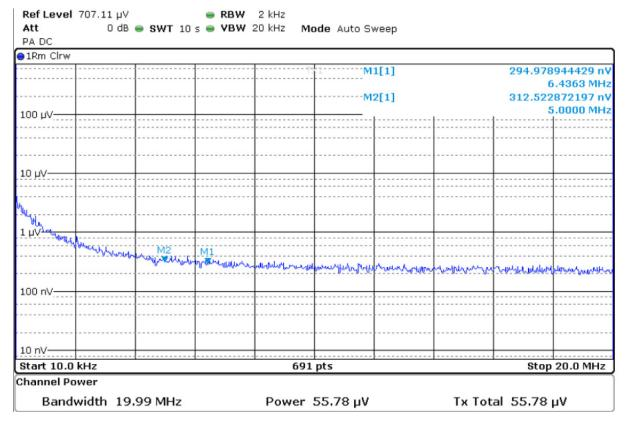


Flat frequency response: 9 kHz ·

9 kHz - 100 MHz : ±0.1 dB 100 MHz - 2 GHz : ±1 dB

4GHz: < -3dB

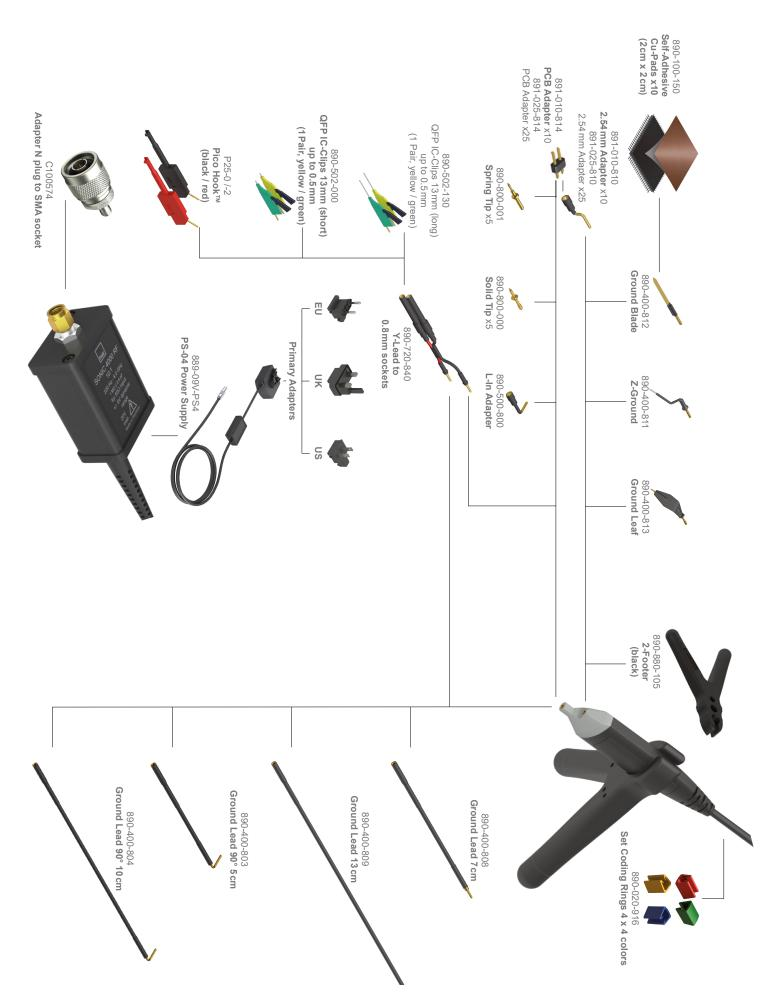
Noise at Probe Output



Low frequency noise: $10 \, \text{kHz} - 20 \, \text{MHz}$: $56 \, \mu V_{rms}$

Probe Accessories

The parts supplied are "highlighted", see also "Scope of Delivery".



Scope of Delivery

Accessories delivered with each probe are **"highlighted"** in the graphical overview.

Item	Qty	Item	Qty
Probe Sonic 4000 RF	1	Ground Lead 90°5 cm	1
Calibration Certificate	1	Ground Lead 90°10 cm	1
Instruction Manual	1	Ground Leaf	3
Power Supply PS-04	1	L-In Adapter	1
Primary Adapter EU	1	Pair Picohooks [™] (black & red)	1
Primary Adapter UK	1	Pair QFP IC-Clips (short, yellow & green)	1
Primary Adapter US	1	Pair SMD Test Grabbers (black & red)	1
Case	1	PCB Adapter	5
2-Footer (black)	1	Self adhesive Cu Pad (2cm x 2cm)	2
Adapter N-plug to SMA	1	Set Marker bands (4 x 4 Colors)	1
2.54mm Adapter Sonic	2	Solid Tip	3
Ground Blade	1	Spring Tip	3
Ground Lead 7 cm	1	Y-Lead Adapter to 0.8 mm sockets	1
Ground Lead 13 cm	1	Z-Ground	1

Ordering Information

Article	Order number
Sonic 4000 RF	885-400-000

Manufacturer

PMK Mess- und Kommunikationstechnik GmbH Koenigsteinerstrasse 98 65812 Bad Soden am Taunus, Germany

Copyright © 2021 PMK - All rights reserved.

Information in this publication supersedes that in all previously published material.

Specifications are subject to change without notice.